

# Discovery Ultra Accelerate Your Success

DISCOVERY Products are for research use only. Not for use in diagnostic procedures.

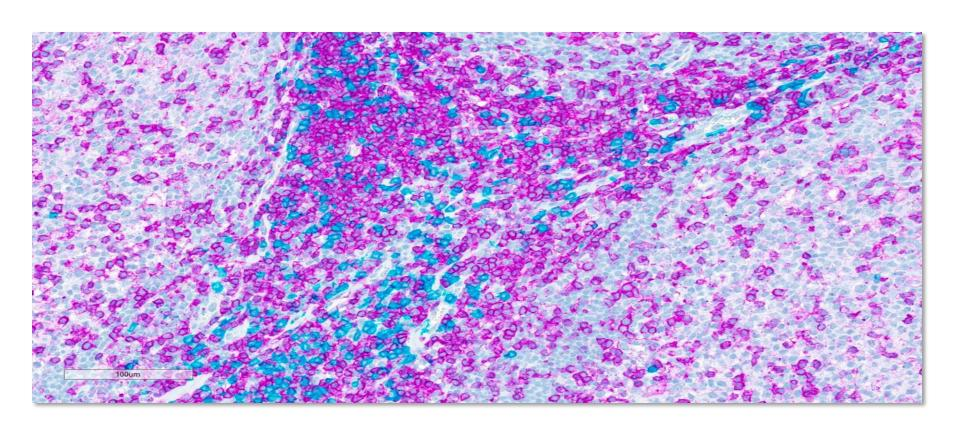


The following slide deck is provided to you per your request for a more functional, customizable tool for use in customer presentations. This material has been approved as is, however, slides may be removed, hidden or rearranged from either within this deck or another approved "mix and match" deck for you convenience.

The following rules do apply for use of these slides:

- •Individual slides may not be altered in any way, including content, format, and text size.
- All disclaimers, references or other notations on slides may not be removed or altered in any fashion.
- •Additional slides, not contained within an approved "mix and match" deck, may not be added except as a first slide which could be used to show the audience name, speaker name, purpose of the presentation and date.
- •Any alteration of this material is subject to documented counseling by your management. Abuse of this material is subject to disciplinary action, up to and including termination. Please contact your marketing representative if you have further questions about the material provided.





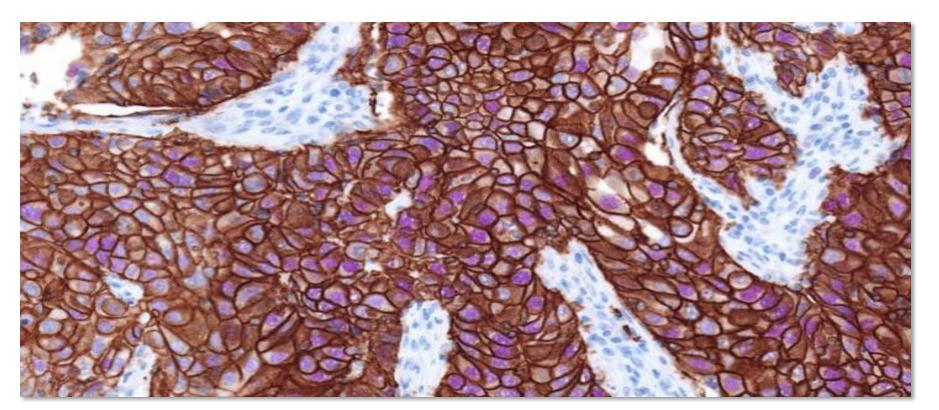
#### Tissue:

Normal Tonsil

### Markers & Detections:

CD8 with DISCOVERY Teal HRP kit
CD4 with DISCOVERY Purple kit





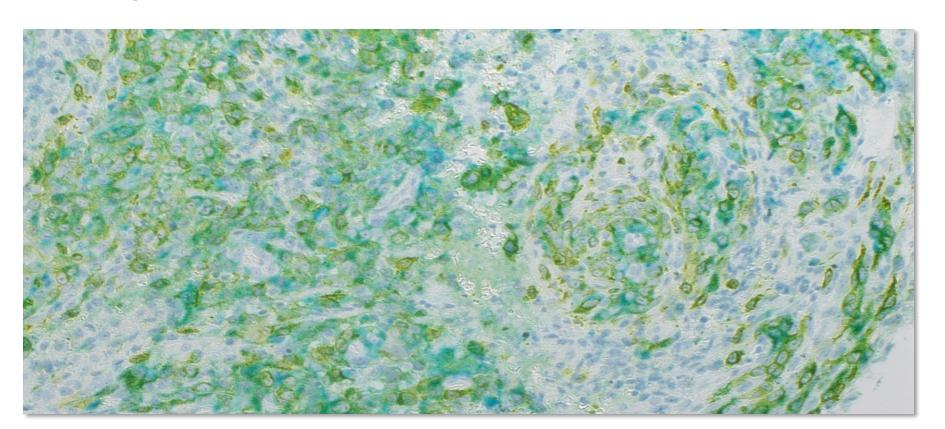
#### Tissue:

Breast Carcinoma

#### Markers & Detections:

HER2/neu (4B5) with ChromoMap DAB Kit p53 (DO-7) with DISCOVERY Purple Kit





Tissue:

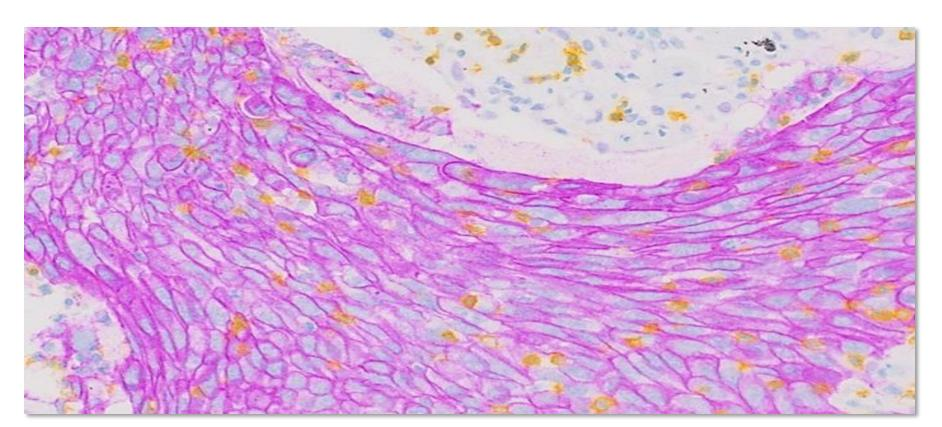
Skin

Markers & Detections:

Mart-1 with DISCOVERY Yellow kit

HMB45 with DISCOVERYTealHRP kit





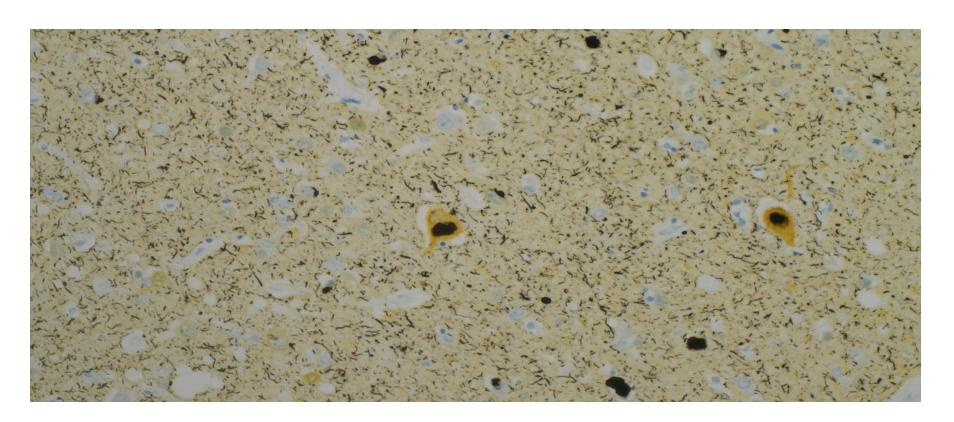
#### Tissue:

Lung Carcinoma

### Markers & Detections:

PD-L1 with DISCOVERY Purple kit
CD8 with DISCOVERYYellow kit





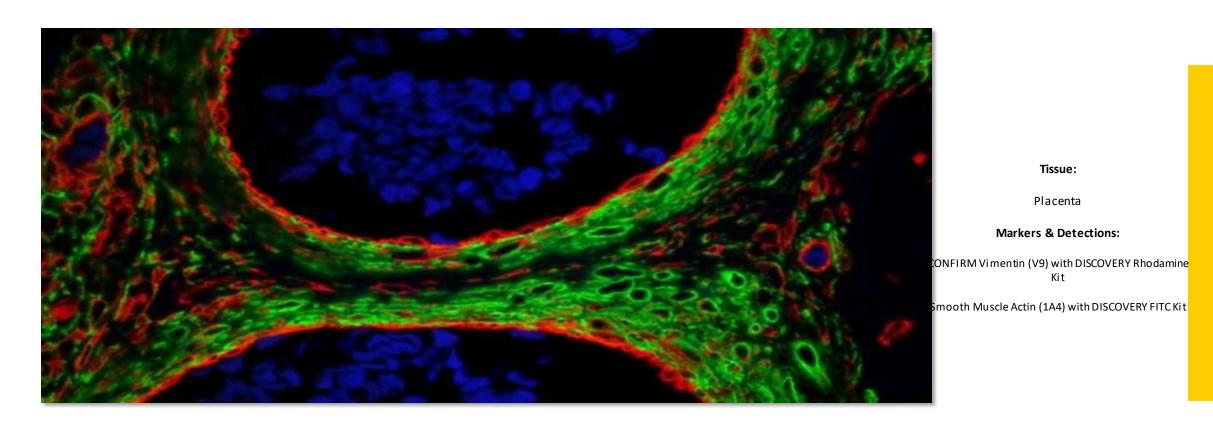
Tissue:

Brain

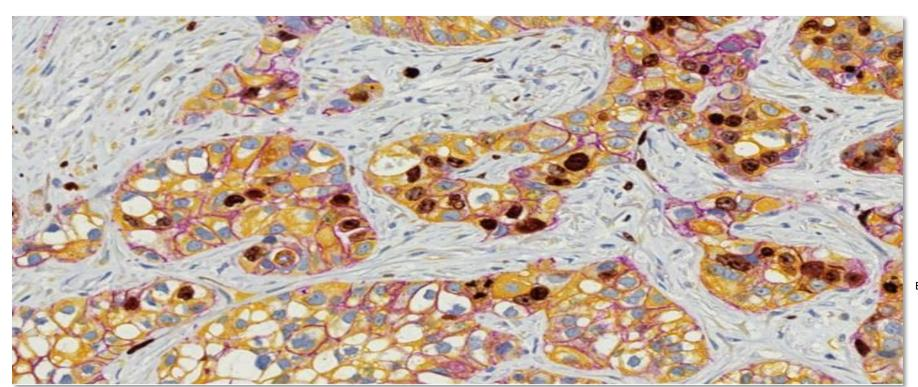
Markers & Detections:

AlphaSyn with DISCOVERY Silver kit
PGP9.5 with DISCOVERY Yellow kit









#### Tissue:

Lung Carcinoma

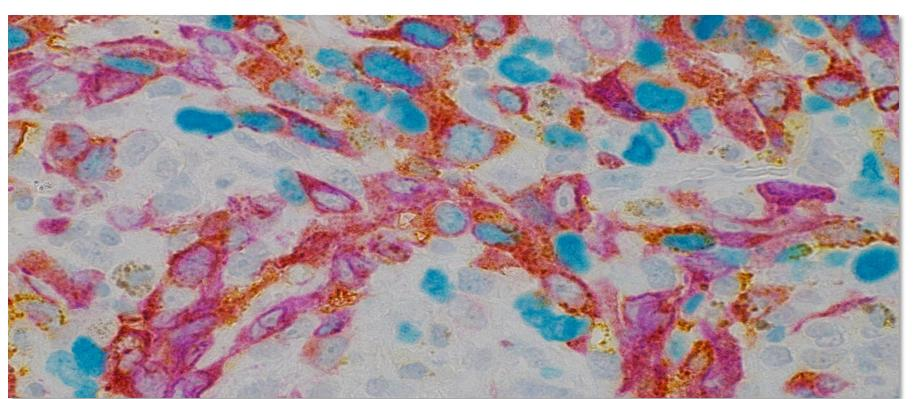
### Markers & Detections:

CONFIRM Ki-67 (30-9) with ChromoMap DAB Detection Kit

Cytokeratin 19 (A53-B/A2.26) with DISCOVERY Yellow Detection Kit

E-cadherin with DISCOVERY Purple Detection Kit





### Tissue:

Skin

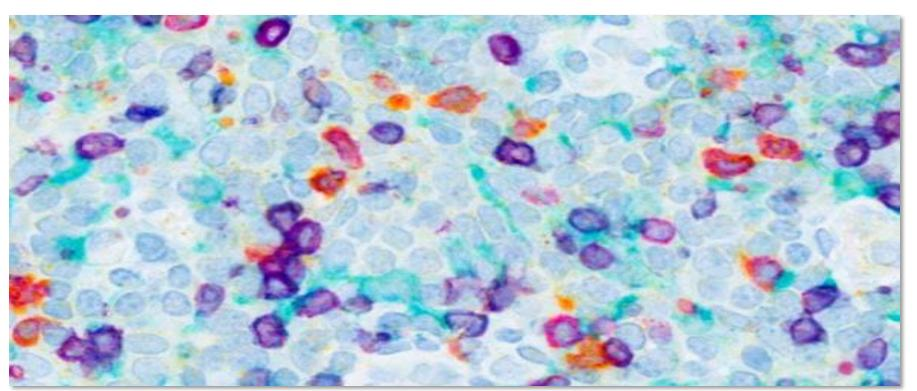
### Markers & Detections:

Mart-1 with DISCOVERY Purple Kit

HMB45 with DISCOVERY Yellow Kit

Ki-67 with DISCOVERY Teal HRP Kit





### Tissue:

Normal Tonsil

### Markers & Detections:

CD3 (2GV6) with DISCOVERY Purple Kit

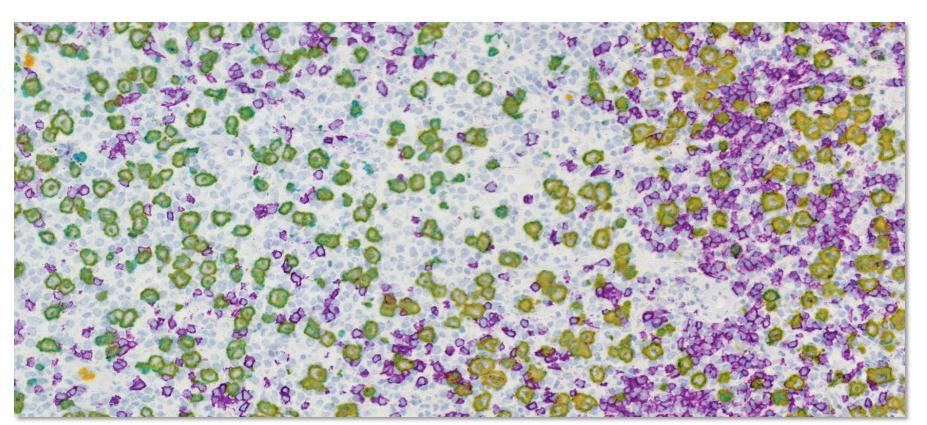
CD8 (SP57) with DISCOVERY Yellow Kit

CD4 (SP35) with DISCOVERY Teal HRP

Kit

11





### Tissue:

Hodgkin Lymphoma

### Markers & Detections:

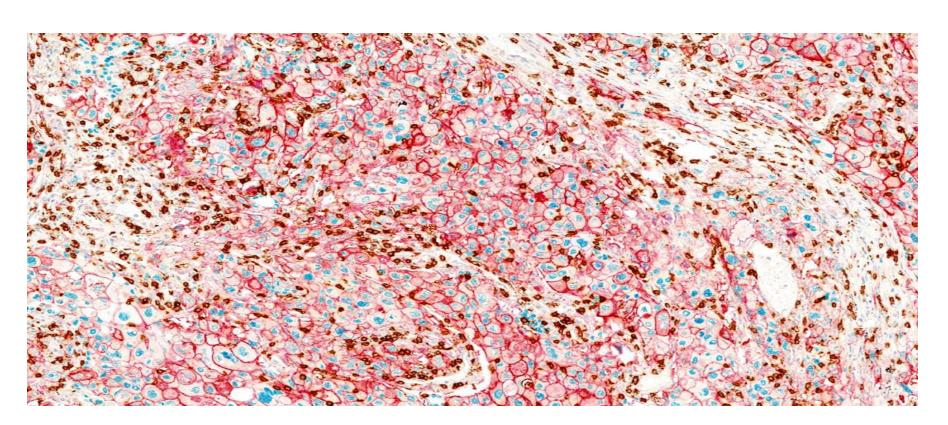
CD20 (L26) with DISCOVERY Purple Kit

CD15 (MMA) with DISCOVERY Yellow Kit

CD30 (Ber-H2) with DISCOVERY Teal HRP Kit

12





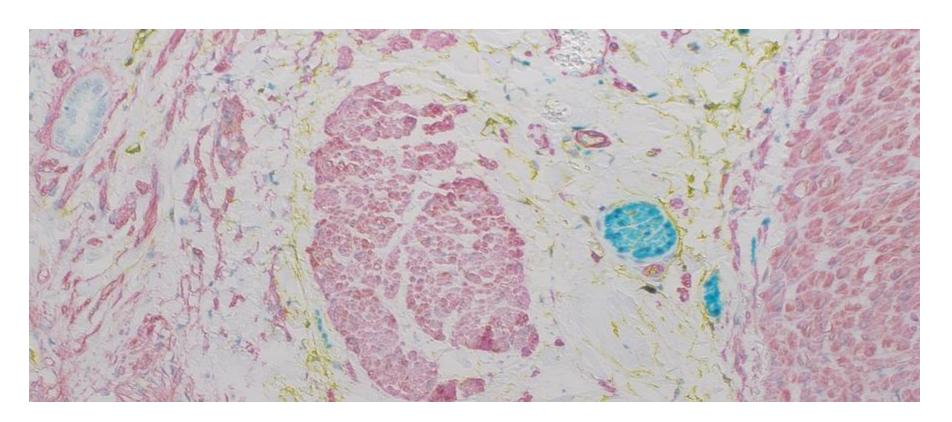
### Tissue:

Lung Carcinoma

### Markers & Detections:

PD-L1 with DISCOVERY Purplekit CD8 with ChromoMap DAB kit TTF1 with DISCOVERY Teal HRP kit





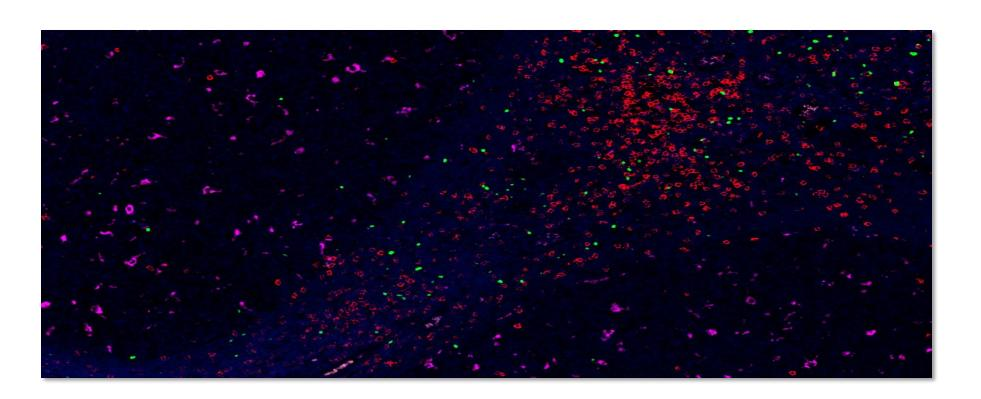
### Tissue:

Kidney

### Markers & Detections:

SMA with DISCOVERY Purple kit CD34 with DISCOVERY Yellow kit S100 with DISCOVERY Teal HRP kit





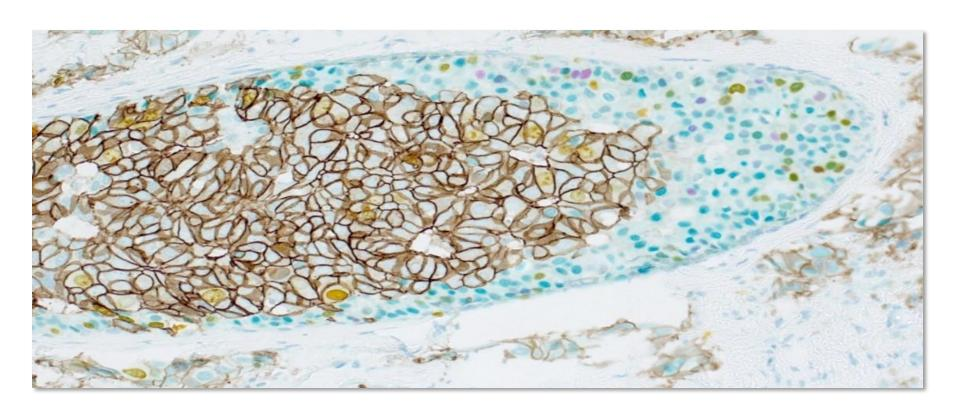
### Tissue:

Normal Tonsil

### Markers & Detections:

FOXP3 with DISCOVERY FAM Kit CD68 with DISCOVERY Cy5 Kit CD8 with DISCOVERY Red 610 Kit





#### Tissue:

Breast Carcinoma

#### Markers & Detections:

HER2 with DISCOVERY ChromoMap DAB Kit

Ki-67 with DISCOVERY Yellow Kit

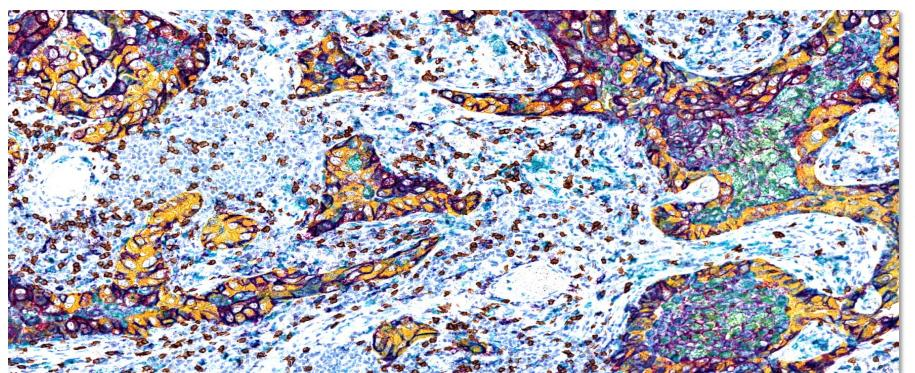
ER with DISCOVERY Purple Kit

PR with DISCOVERY Teal HRP Kit

Ki-67 + PR co-localization

Ki-67 + ER co-localization





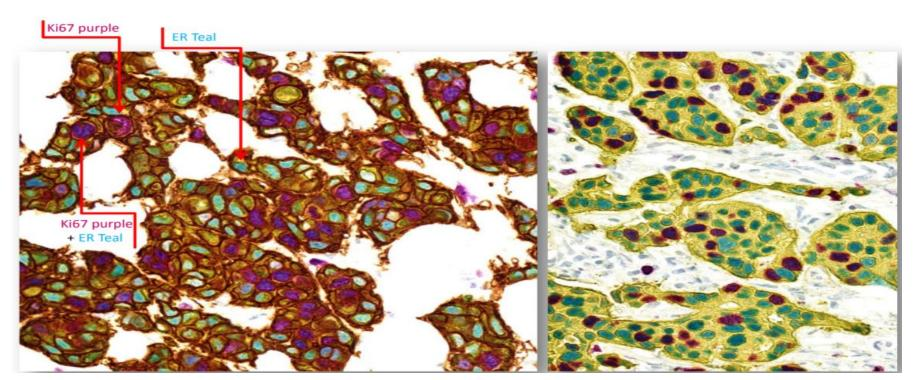
#### Tissue:

Non-small cell lung cancer

#### Markers & Detections:

PD-L1 (SP263) with DISCOVERY Purple kit
CD68 (KP-1) with DISCOVERY Teal HRP kit
CD8 (SP57) with ChromoMap DAB kit
Pan Keratin with DISCOVERY Yellow kit





#### Tissue:

Breast Carcinoma

#### Markers & Detections:

Ki-67 (30-9) with DISCOVERY Purple kit

ER (SP1) with DISCOVERY Teal HRP kit

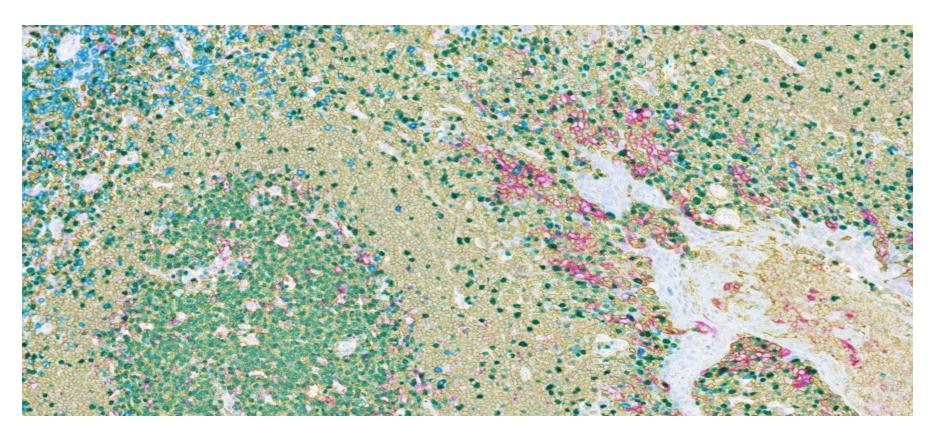
HER2 (4B5) with ChromoMap DAB kit

Pan Keratin with DISCOVERY Yellow kit

Breast HER2 3+

Breast HER2 0





### Tissue:

Normal Tonsil

### Markers & Detections:

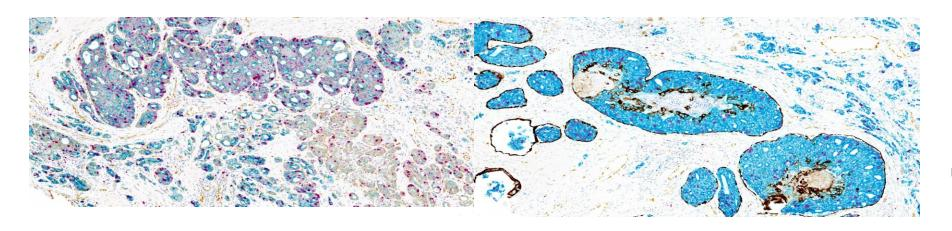
PD-L1 with DISCOVERY Purple kit

CD8 with DISCOVERY Teal HRP kit

Ki-67 with DISCOVERY Green HRP kit

CD20 with DISCOVERY Yellow kit





### Tissue:

Prostate Carcinoma

### Markers & Detections:

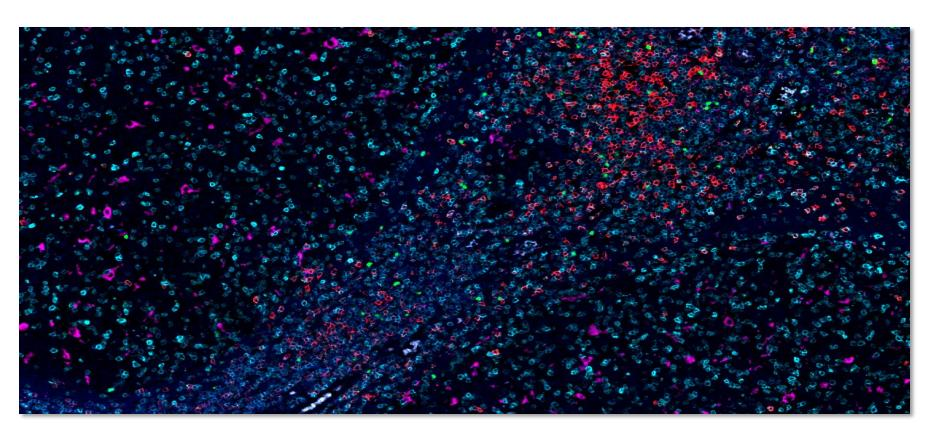
BCC (basal cell cocktail) with ChromoMap DAB kit

Ki-67 with DISCOVERY Purple kit

p504s with DISCOVERY Teal HRP kit

ERG with DISCOVERY Yellow kit





#### Tissue:

Normal Tonsil

### Markers & Detections:

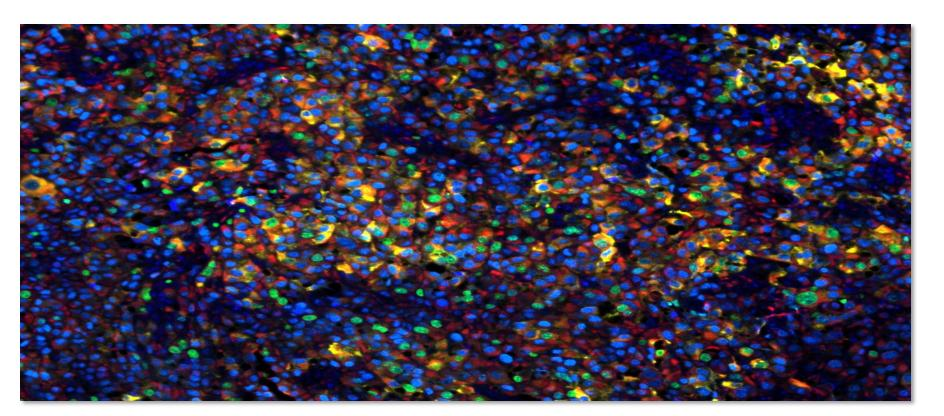
FOXP3 with DISCOVERY FAM Kit

CD68 with DISCOVERY Cy5 Kit

CD8 with DISCOVERY Red 610 Kit

CD3 with DISCOVERY DCC Kit





### Tissue:

Skin Melanoma

### Markers & Detections:

Mart-1 with DISCOVERY Rhodamine 6G Kit

Vimentin (V9) with DISCOVERY Cy5 Kit

Ki-67 (30-9) with DISCOVERY FAM Kit

SOX10 (SP267) with DISCOVERY DCC Kit





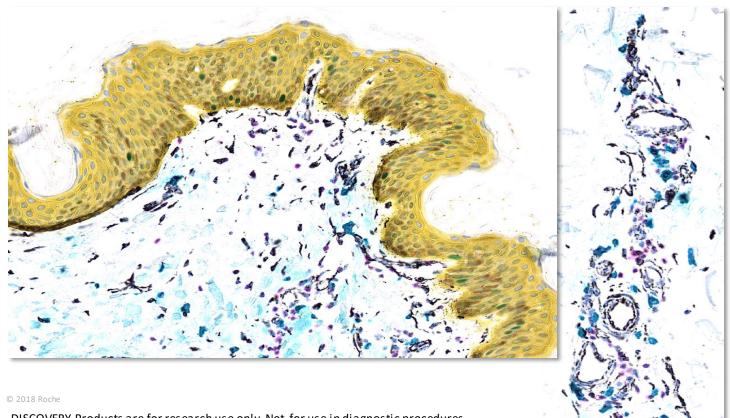
#### Tissue:

Normal Tonsil

### Markers & Detections:

CD4 with DISCOVERY Purple kit CD8 with DISCOVERY Teal HRP kit Ki-67 with DISCOVERY Green kit CD68 with DISCOVERY Yellow kit Pan Keratin with DISCOVERY Silver kit





### Tissue:

Skin

### Markers & Detections:

CD3 (2GV6) with DISCOVERY Purple kit

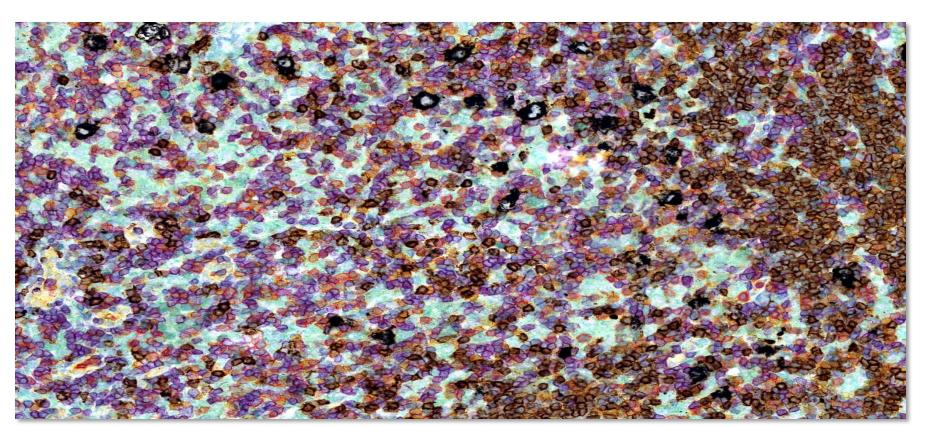
Tryptase with DISCOVERY Teal HRP kit

Vimentin (V9) with DISCOVERY Silver kit

Ki-67 (30-9) with DISCOVERY Green kit

CK14 (SP53) with DISCOVERY Yellow kit





#### Tissue:

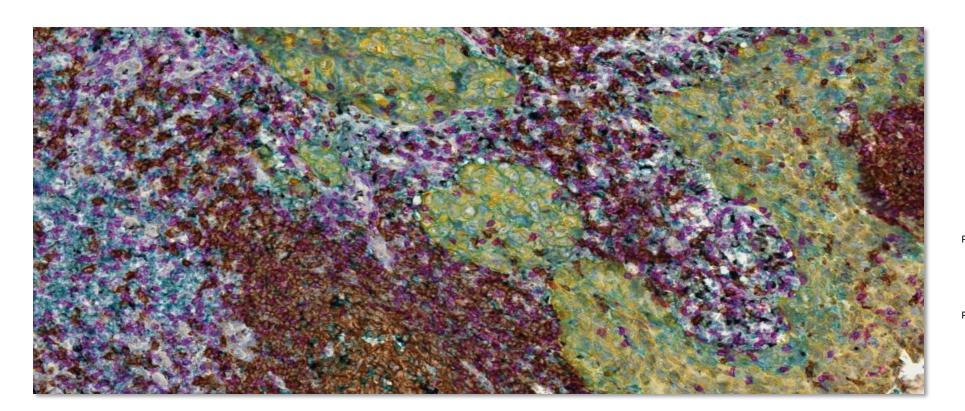
Lymph Node

#### Markers & Detections:

CD3 (2GV6) with DISCOVERY Purple kit CD4 (SP35) with DISCOVERY Teal HRP kit CD30 (Ber-H2) with DISCOVERY Silver kit CD20 (L26) with ChromoMap DAB kit CK8 (SP57) with DISCOVERY Yellow kit

25





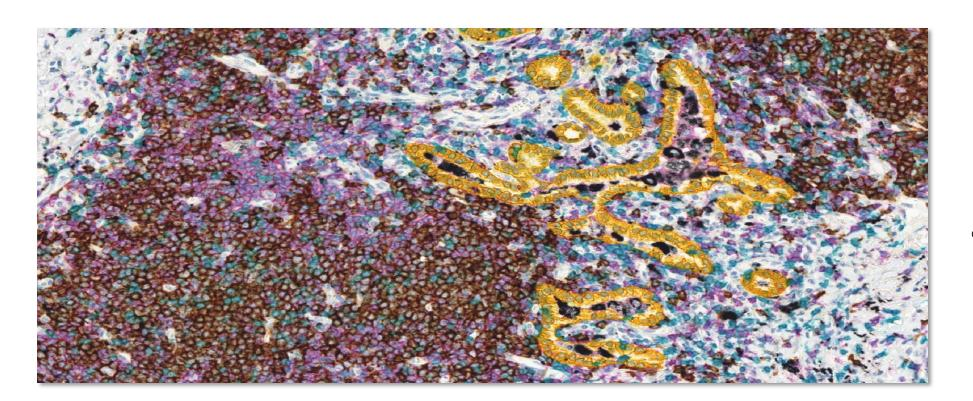
#### Tissue:

Lung Carcinoma

#### Markers & Detections:

CD8 (SP57) with DISCOVERY Purple kit PD-L1 (SP263) with DISCOVERY Teal HRP kit CD68 (KP1) with DISCOVERY Silver kit CD20 (L26) with ChromoMap DAB kit Pan Keratin with DISCOVERY Yellow HRP kit





#### Tissue:

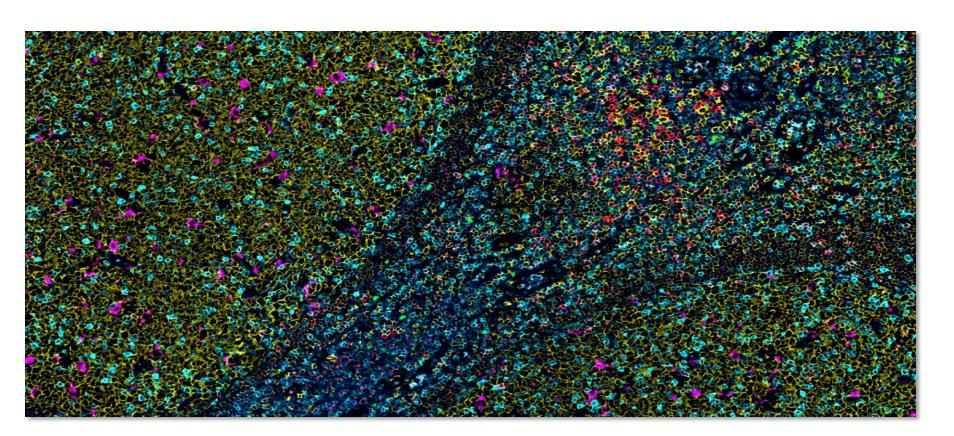
Lung Carcinoma

#### Markers & Detections:

CD4 (SP35) with DISCOVERY Purple kit CD8 (SP57) with DISCOVERY Teal HRP kit CD68 (KP1) with DISCOVERY Silver kit CD20 (L26) with ChromoMap DAB kit Pan Keratin with DISCOVERY Yellow kit

27



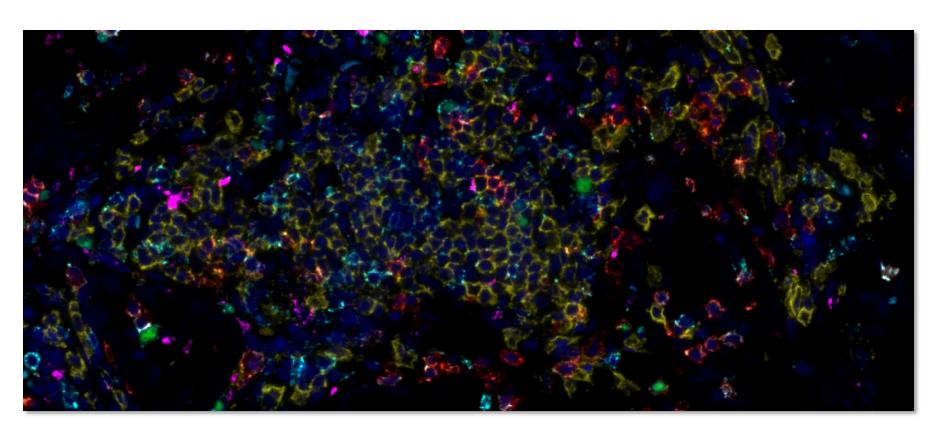


#### Tissue:

### Normal Tonsil

### Markers & Detections:



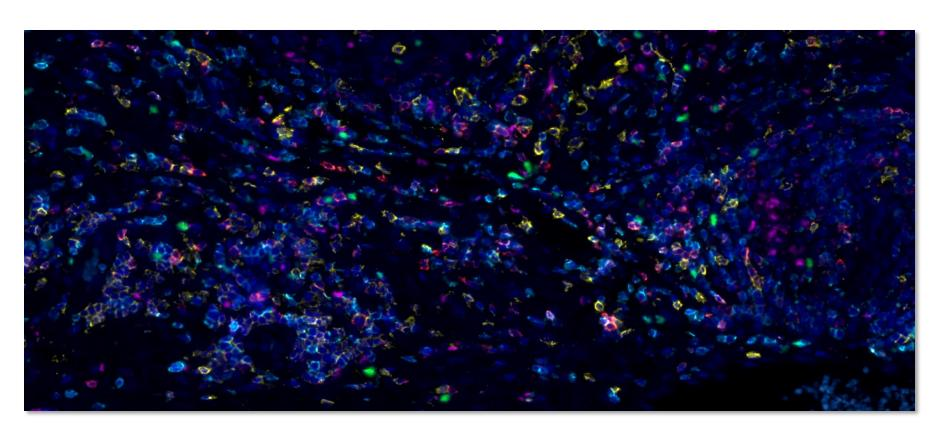


#### Tissue:

Lung Carcinoma

### Markers & Detections:



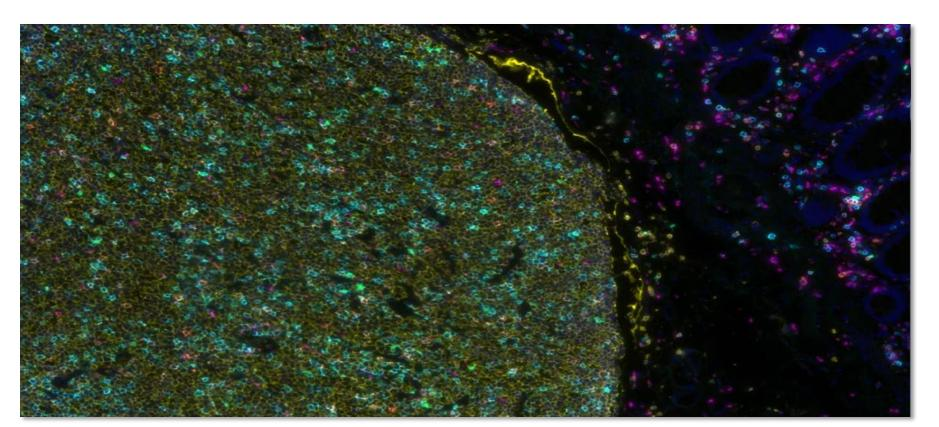


#### Tissue:

Ovarian Carcinoma

#### Markers & Detections:



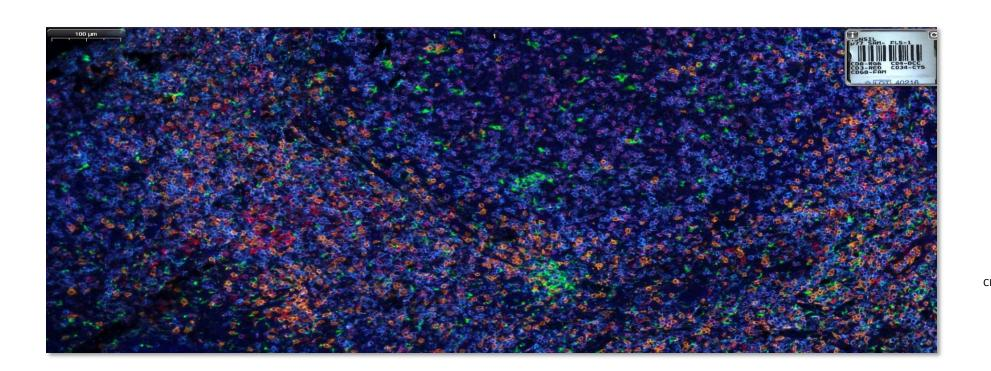


#### Tissue:

Peyer's Patch

### Markers & Detections:



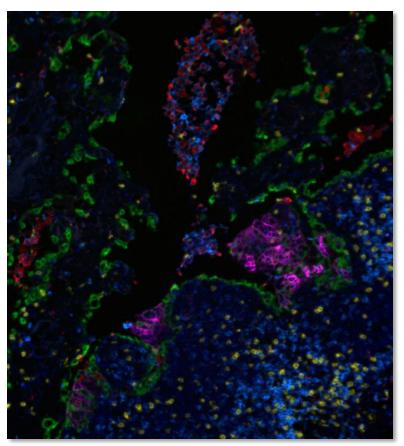


#### Tissue:

Normal Tonsil

### Markers & Detections:





#### Tissue:

Non-small cell lung cancer

### Markers & Detections:

Pan Keratin with DISCOVERY FAM Kit

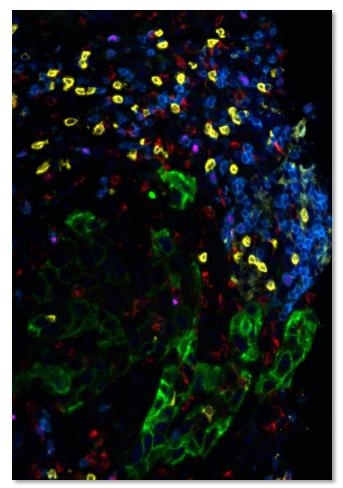
PD-L1 (SP263) with DISCOVERY Cy5 Kit

CD68 with DISCOVERY Red 610 Kit

CD4 with DISCOVERY DCC Kit

CD8 with DISCOVERY Rhodamine 6G

33





#### Tissue:

Squamous Cell Carcinoma

### Markers & Detections:

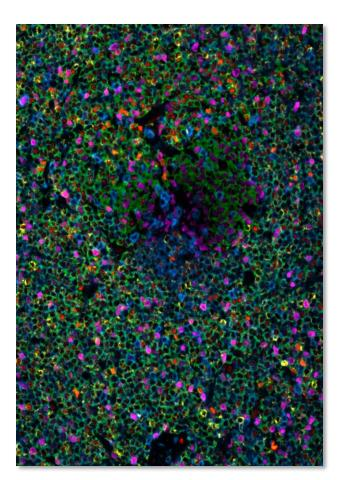
PD-L1 (SP263) with DISCOVERY FAM Kit

FoxP3 with DISCOVERY Cy5 Kit

CD68 with DISCOVERY Red 610 Kit

CD3 with DISCOVERY DCC Kit

CD8 with DISCOVERY Rhodamine 6G





#### Tissue:

Mantle Cell Lymphoma

### Markers & Detections:

CD20 with DISCOVERY FAM Kit

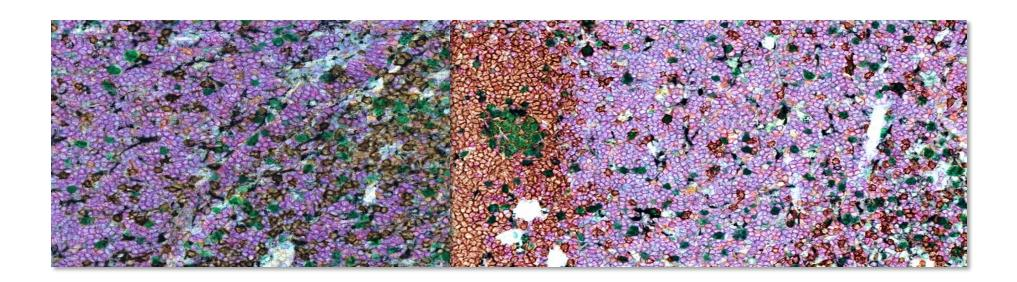
Ki-67 with DISCOVERY Cy5 Kit

Cyclin D1 with DISCOVERY Red 610 Kit

CD5 with DISCOVERY DCC Kit

Bcl2 with DISCOVERY Rhodamine 6G





#### Tissue:

Lymph Node

### Markers & Detections:

CD3 with DISCOVERY Purple kit

CD4 with DISCOVERY Teal HRP kit

CD68 with DISCOVERY Silver kit

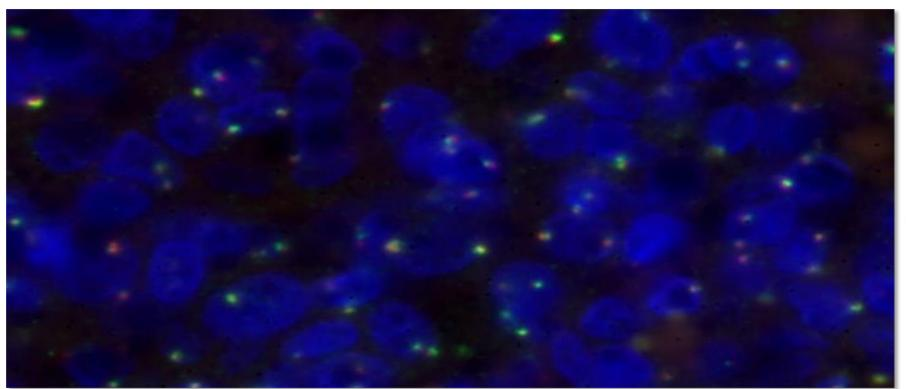
CD20 with ChromoMap DAB kit

CD8 with DISCOVERY Yellow kit

Ki-67 with DISCOVERY Green HRP kit

# 2-plex fluorescence DNA ISH





#### Tissue:

Normal Tonsil

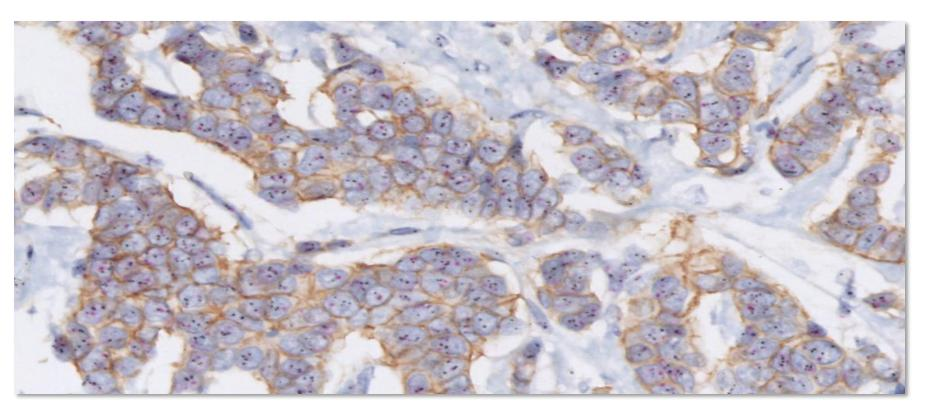
#### Markers & Detections:

ROS 3' (telo) DNP Probe with DISCOVERY FITC Kit

ROS 5' (cent) DIG Probe with DISCOVERY Rhodamine Kit

### Chromogenic DNA ISH + IHC





#### Tissue:

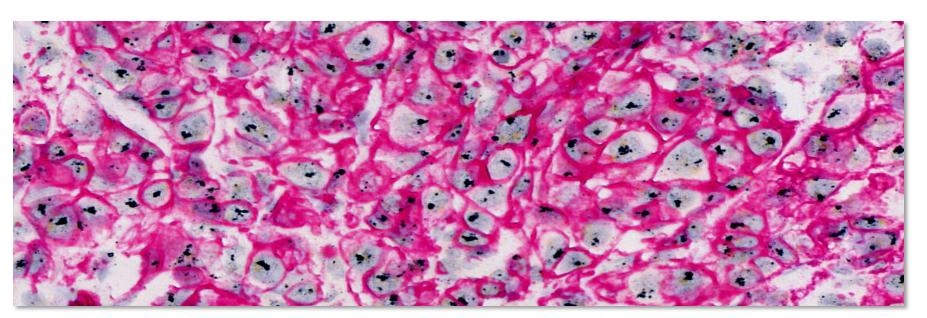
Breast Carcinoma

#### Markers & Detections:

HER2 DNA with DISCOVERY Silver kit HER2 protein with ChromoMap DAB kit Chromosome 17 with ChromoMap Red kit

# Chromogenic DNA ISH + IHC





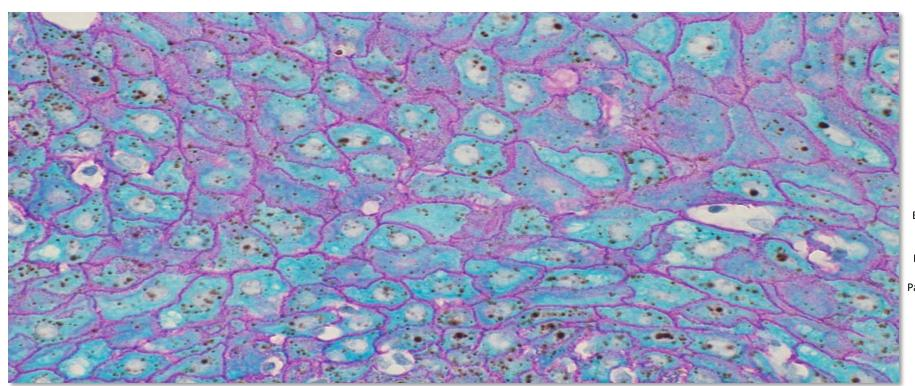
#### Tissue:

**Breast Carcinoma** 

#### Markers & Detections:

HER2 DNA with DISCOVERY Silver kit HER2 protein with DISCOVERY Purple kit Chromosome 17 with DISCOVERY Yellow kit





#### Tissue:

Normal Tonsil

#### Markers & Detections:

E-Cadherin mRNA with DISCOVERY mRNA DAB Kit

E-Cadherin protein with DISCOVERY Purple Kit

Pan-Keratin protein with DISCOVERY Teal HRP Kit





Tissue:

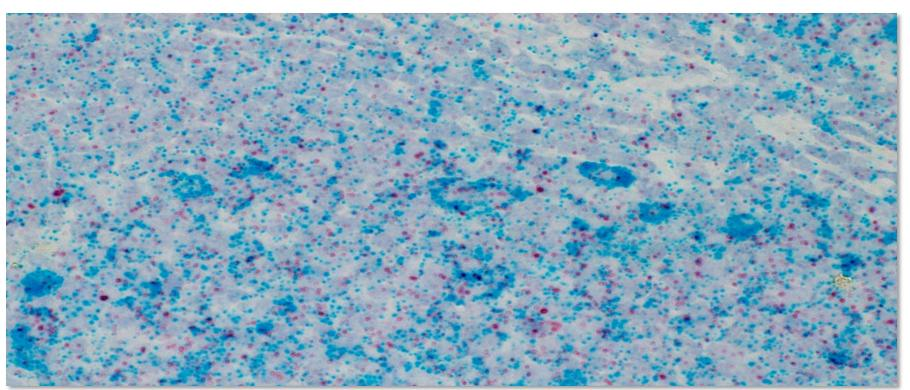
Brain

Markers & Detections:

MnNmdar1C1 with DISCOVERY mRNA DAB Kit

MmAmpa 1C2 with DISCOVERY mRNA Red Kit





Tissue:

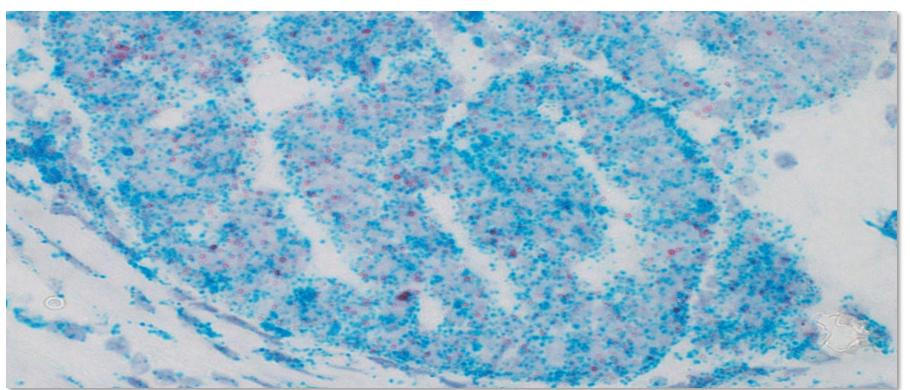
Liver

Markers & Detections:

PPIB with DISCOVERY mRNA Red Kit

POLR2A with DISCOVERY mRNA Teal HRP Kit





Tissue:

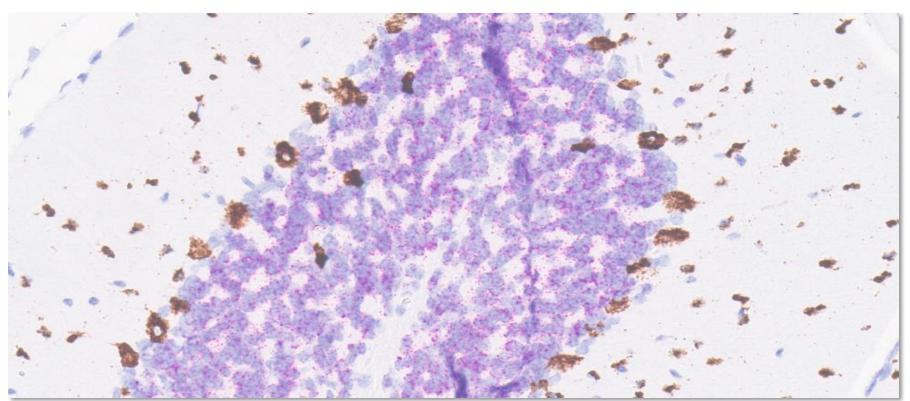
Ovary

Markers & Detections:

PPIB with DISCOVERY mRNA Red Kit

POLR2A with DISCOVERY mRNA Teal HRP Kit





Tissue:

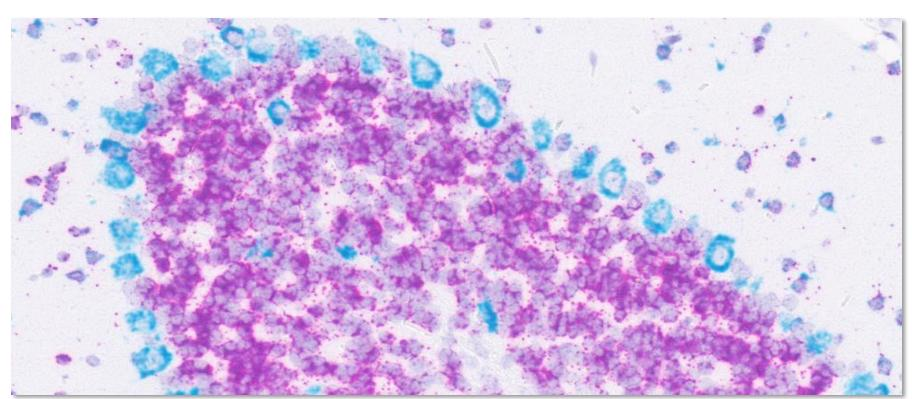
Brain

Markers & Detections:

Slc17a 7 with DISCOVERY mRNA Purple HRP Kit

Gad1 with DISCOVERY mRNA DAB Kit





Tissue:

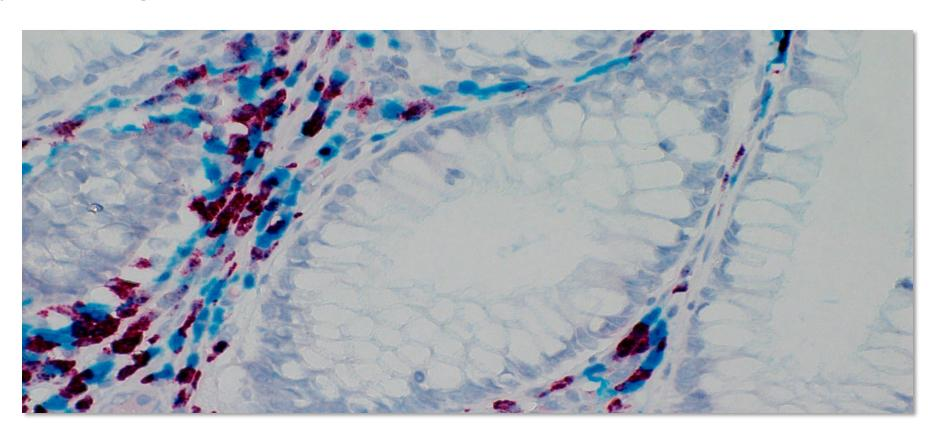
Brain

Markers & Detections:

CNR1 with DISCOVERY mRNA Purple HRP Kit

Gad1 with DISCOVERY mRNA Teal HRP Kit





Tissue:

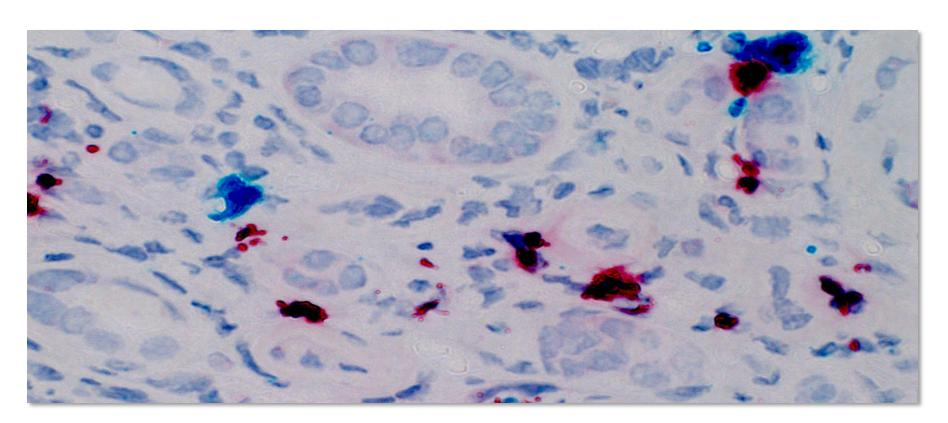
Colon

Markers & Detections:

IgL with DISCOVERY mRNA Red Kit

IgK with DISCOVERY mRNA Teal HRP Kit





Tissue:

Kidney

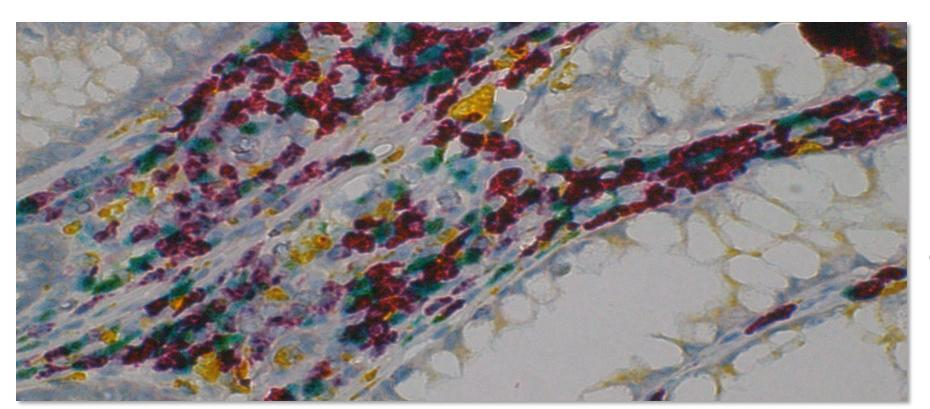
Markers & Detections:

IgL with DISCOVERY mRNA Red Kit

IgK with DISCOVERY mRNA Teal HRP Kit

47





Tissue:

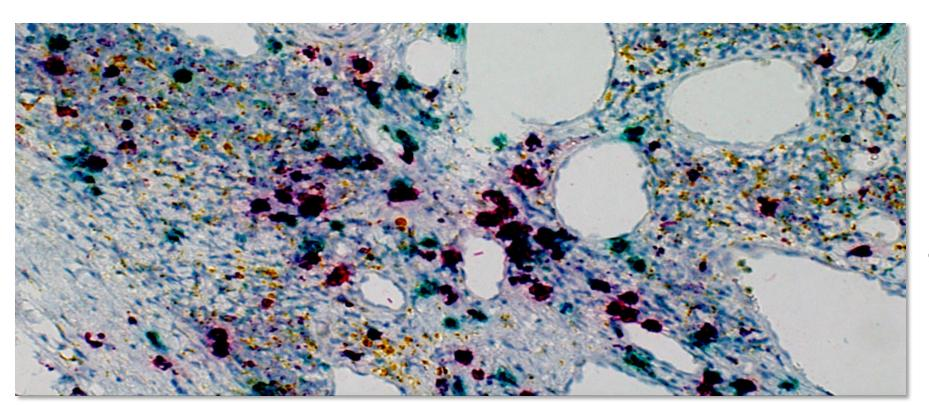
Colon

Markers & Detections:

TNFSF9 with DISCOVERY mRNA Red Kit
CD274 with DISCOVERY mRNA Teal HRP Kit

CD8 with DISCOVERY Yellow Kit





Tissue:

Liver

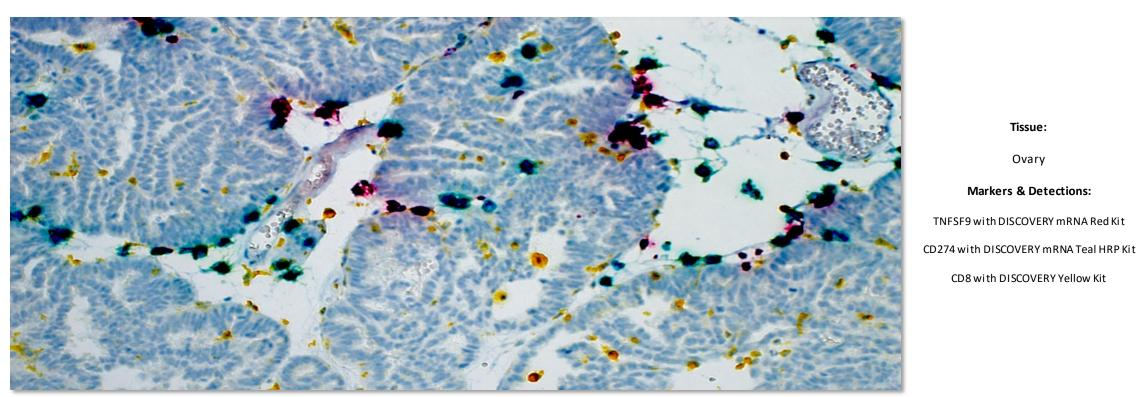
Markers & Detections:

TNFSF9 with DISCOVERY mRNA Red Kit

CD274 with DISCOVERY mRNA Teal HRP Kit

CD8 with DISCOVERY Yellow Kit





Tissue:

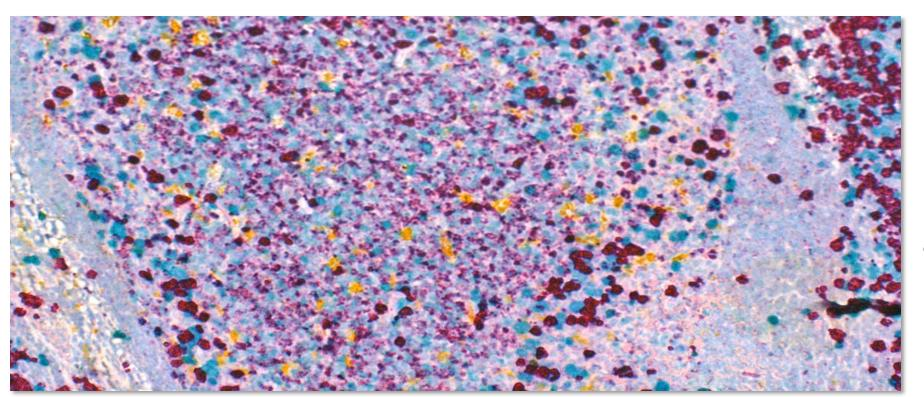
Ovary

Markers & Detections:

TNFSF9 with DISCOVERY mRNA Red Kit

CD8 with DISCOVERY Yellow Kit





Tissue:

Tonsil

Markers & Detections:

TNFSF9 with DISCOVERY mRNA Red Kit

CD274 with DISCOVERY mRNA Teal HRP Kit

CD8 with DISCOVERY Yellow Kit



# Doing now what patients need next