



Everything designed to work together as one

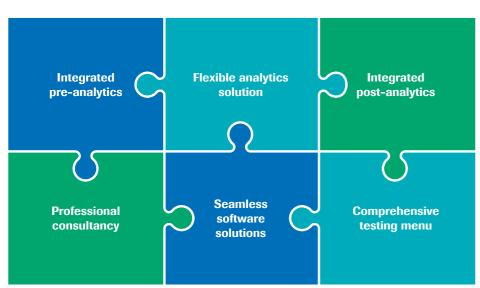


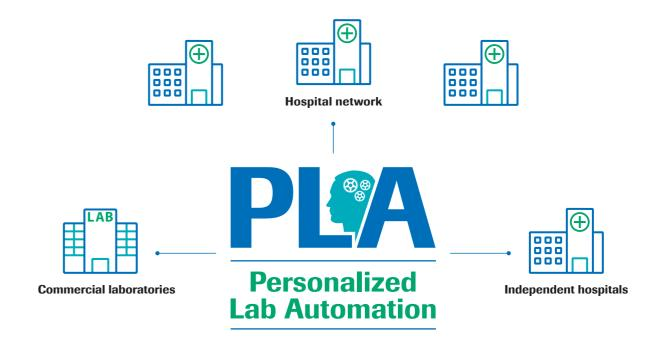
### **Personalized Lab Automation**

# Maximizing Testing Efficiency and Medical Value



At Roche, laboratory automated solutions deliver the quality and reliability you expect, with the personalization required by low-, mid- and high-volume laboratories.





### 1. Virtual Automation

To have the control you need, ensuring quality and efficiency across your lab,

Virtual Automation gives you the capability to track your samples and reduce manual tasks through the cobas software solutions.

### 2. Standalone Automation

Pre- and post-analytical tasks are automated, offering maximum efficiency through flexible standalone solutions. It significantly reduces manual steps in the lab, enhancing error handling, safety and process quality.


### 3. Connected Automation

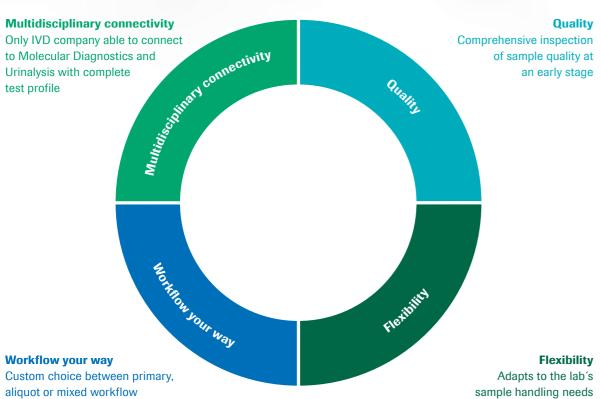
In addition to having all the benefits of Standalone Automation, Connected Automation offers transportation. Physically connecting different instruments allows maximum predictability of time to test results.

 $oldsymbol{2}$ 



## Everything designed to work together as one





### **Multidisciplinary connectivity**

**Molecular Diagnostics** 

**Allergy** 

**Specialized Infectious Diseases** 

**Post-analytics** 

CCM gives you the option to connect multiple laboratory disciplines in a seamless integrated solution. CCM provides connection between analyzers guaranteeing predictable turn around times for high throughput laboratories.

**Chemistry and Immunochemistry** CCM fully automates the laboratory process from sample entry to archive Hematology Coagulation Designed to consolidate the vast majority of your laboratory testing volume Urinalysis CCM offers options for connectivity with Roche and

- selective best-in-class third-party analyzers
- Options for integrated post-analytics - Add-on testing
- Long-term refrigerated storage

**CCM** solutions are validated for cross-contamination compliance

#### **Workflow your way**

Personalized workflows enable you to choose fromprimary, aliquot or mixed workflow, the choice is yours.

- Primary sample workflow if the focus is on cost efficiency
- Aliquot workflow if the focus is on sample integrity and parallel testing
- Mixed workflow to optimize the benefits of both



Workflow with primary samples Less consumables, less waste



improved TAT

Workflow with aliquoting Maintain sample integrity and deliver parallel processing for



Mixed workflow Benefit from primary tube testing while being able to maintain sample integrity and improve TAT

## More early inspections of samples. Good to go!

### **Quality checks**

CCM performs comprehensive inspection of samples at an early stage, maximizing workflow efficiency.



### **Automated spin status detection**

CCM detects whether blood samples have been centrifuged or not. Spin status enables a greater workflow efficiency, preventing unspun samples from being tested. Measurements are made via laser through 3 barcode labels.



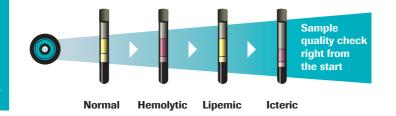
Laser measurement through barcode labels



#### **Automated sample quality check**

Roche's automation solutions perform a comprehensive inspection of sample quality at an early stage. Tube type identification, liquid and volume detection, spin status and sample quality checks are done to optimize the overall lab workflow.

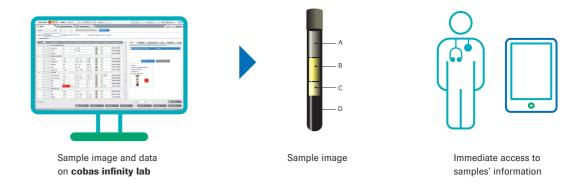
cobas® infinity software solutions take automated actions for: shortest time to result; saving reagents and samples; avoiding to produce incorrect results.






### Capture of sample image

A valuable support for your medical decisions, enhancing reliable and fast results.



8

# The growing flexibility



#### Scalable

Easy on-site solution expansion as you need it.



01 Initial configuration, pre-analytics connected to Chemistry and Immunochemistry



02 Refrigerated longterm storage



03 Hematology, Coagulation and Molecular Diagnostics

### High flexibility for standalone work areas

CCM is also a valuable option for sorting non-connected work areas.

- Flexible and freely definable sorting areas
- Sorting into various racks supplied from Roche and other vendors
- First pass and recursive workflow
- Archiving of samples

10 11



COBAS and COBAS P are trademarks of Roche.
All other trademarks are property of their respective owners.

© 2020 Roche

### Published by:

Roche Diagnostics (Schweiz) AG Industriestrasse 7 CH-6343 Rotkreuz

diagnostics.roche.com

